CAMTREE

Gripper Campod Suction Car Mount

(G-51)

INSTRUCTION MANUAL



All rights reserved.

INTRODUCTION

Our **G-51 GRIPPER** is a custom designed production tool that allows shooters to mount their DV/DSLR/Mirror Less cameras on most flat surfaces where handheld and fixed mount configurations are not possible. Using strong Industrial suction cups for positive load-bearing contact for cameras up to 4kg/9lbs, the G-51 adds the "Wow" factor to production value most evident in running footage on land, sea and air.

IN THE BOX

Please inspect the contents of your shipped package to ensure you have received all that is pictured and listed below.



• Using the camera hub, screw the 6" or 3" rod into one of the central holes. Complete this process by using two other of rods to build your tripod.





- While building your G-51 and choosing which holes to use in the hub, keep in mind the relationship between the surface being used to mount the G-51 and the position of the camera. This will allow you to choose the correct hub holes.
- Adjust the span of the tripod legs by adding different length rods as required to reach the mounting surface.
- Now insert ball tilt head into the rods, then tighten to secure properly and then screw-in other rod into ball tilt head. Continue the process to attach all three legs.





 Select a surface position for your first suction cup and leg and lock it with the lever on the suction cup. Continue this process for all suction cup. Make sure to tighten all connections to avoid accidental loss of camera and rig.





• Add ball tilt heads to the suction cups and secure.







 Now attach the rods into ball tilt head and secure it properly.





• Now attach the leveling base (Not Included) with camera hub and secure it with provided knob.





• Now attach the round hook with camera hub and insert one end of safety cable to the hook.





Now attach the c-hook with your clamping surface and attach the other end of safty cable





 Using the screw located in the middle of the camera hub, attach the hub to the camera.



NOTE: The design and manufacture of this rig supports cameras up to 4kg/9lbs and is meant for use when traveling at speed of a maximum of 40 KM/hr. Do not exceed these specifications.

YOUR CAMTREE GRIPPER G-51 CAMPOD SUCTION CAR MOUNT ALL DRESSED UP AND GOOD TO GO

